









Demantec work package 5: Test and Evaluation Implementing Assisted Living Technologies in a Dementia Context

November 2018
Health Innovation Centre of Southern Denmark
http://www.syddansksundhedsinnovation.dk/

Table of Contents

1	INTRODUCTION
3	ABOUT THE DEMANTEC PROJECT
5	THE SUCCESSFUL IMPLEMENTATION JOURNEY
7	TECHNOLOGIES AND TEST ENVIRONMENTS
9	TESTING TECHNOLOGIES A journey of experiences and learnings
11	GO-TO-GUIDE FOR YOUR IMPLEMENTATION JOURNEY Visit the 7 phases Follow the road to success - best practice advice

CAN DEMENTIA AND TECHNOLOGY DO THE TANGO?

Worldwide 47.5 million people are suffering from dementia, and every year there are 7.7 million new cases. The symptoms of dementia cause disabilities and dependencies, as these include impairments of thinking, memory, orientation, calculation, comprehension, language, learning capacity and judgement. That is why a degenerative disease such as dementia demands specialised, long-term and, in the end, 24 hour care.

We are looking into a future where assisting technologies will become key factor for the care sector in ensuring high-quality, effective care and quality of life for citizens.

In terms of the old-age dependency ratio, which compares the rate of the dependent older (>65 years) and younger (<14 years) people to the rate of labor-active (15-65 years) people, the latest prediction is that it will almost double in Europe in the next 35 years. Especially, the number of older people increases as 'baby boomers' enter into retirement and life expectancy is progressively extending due to e.g., advances in medicine, nutrition and technology. People will live longer but not necessarily healthier.

With old age and multi-morbidities often comes a heightened demand for people receiving long-term, specialised care that is tailored to their individual lives. Especially in dementia care, and nursing in general, our healthcare system is already experiencing a rising number of people needing specialised high-quality care, in parallel with a decreasing labor force.

Therefore, it is essential for the healthcare sector, especially nursing homes, to draw upon technologies to bridge the gap between the number of people in need of care and the number of carers available. These technologies need to be well fitted and adapted to the context in order to support high-quality specialised care and quality of life for citizens in the future.

3 / DEMANTEC | TEST AND EVALUATION DEMANTEC | TEST AND EVALUATION / 4

Demantec

COMPETENCIES IN GERMANY

analysis of potentials and benefits.

dementia.

dementia.

Flensburg University of Applied Sciences

is lead partner of Demantec. Their compe-

tencies are, amongst others, applied to the:

The nursing home Gotthard-und-Anna-Han-

sen Stift, DIAKO offers Demantec practical

knowledge from the German care sector,

especially within the care for residents with:

A cluster organisation focused on impro-

ving and ensuring medical treatment and

nursing. Their compentencies support the

communication and networking in Demantec.

The nursing home Pflegezentrum Techau

brings practical experiences from the care:

sector into the Demantec project, especially:

within the care for residents suffering from

lensburg

- A collaboration across borders and disciplines

Demantec is a Danish-German collaboration between two companies, healthcare professionals and research and education institutes. Demantec is a 3-year long project (2016-2019) funded by Interreg 5A Deutschland-Danmark with funds from the European Regional Development Fund and the Southern Danish Growth Forum. Below is an overview of the partners in Demantec. The partners' competencies cover practical knowledge about the care sector, sensor technologies and digital platforms and research and innovation.

The Goal of the Demantec Project

To promote the implementation of assisted living technology solutions that support the care and empowerment of people suffering from dementia in Danish and German nursing homes, with the aim to improve the quality of life for people suffering from dementia, their relatives and care staff.

COMPETENCIES IN DENMARK

velopment are supported as well.

and networking in Demantec.

The Health Innovation Centre's competencies in user-driven innovation are used in the implementation and test phase. Com-

munication, analysis and competency de-

Welfare Tech is a market-driven cluster for health and welfare technology in Denmark.

Their skills are used in the communication

Professionshøjskolen Absalon represents a research and education institute, amongst

others, in the area of health care. They are re-

sponsible for the development of healthcare

IntelligentCARE is a company with focus

on supportive technologies for people with

dementia. In Demantec, IntelligentCAREs

sensor solution is tested in three nursing

The nursing home Grønningen brings pra-

ctical experiences from the care sector in

Aabenraa Municipality into the Demantec

project, especially within the care for resi-

Life-Partners is a company which focuses

on innovative eHealth technologies. In De-

mantec Life-Partners' communication and planning platform Life-Manager is tested in

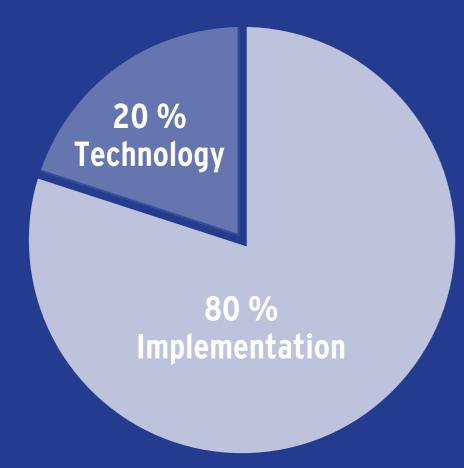
dents with dementia.

three nursing homes.

professionals' competencies in Demantec.



Success =



The Successful Implementation Journey

- In search of best practice advice

At the core of the Demantec project is the objective to promote the implementation of assisted living technology solutions that support the care and empowerment of people suffering from dementia in Danish and German nursing homes.

The many different assisted living technologies such as sensors, alarms and communication support systems have the potential to support e.g., residents in nursing homes to sustain a self-sufficient life for longer. Furthermore, these technologies can assist staff in the 24 hour care plan, and help them to fulfil their tasks more effectively. Technologies can further relieve staff from routine, physically and mentally demanding tasks and give them more time for supporting the residents in their everyday lives.

SUSTAINABLE IMPLEMENTATION IS TRICKY

Despite the above mentioned advantages of implementing assisted living technologies in nursing homes, these technologies have not yet become a part of everyday life in nursing homes, neither in Germany nor in Denmark.

Furthermore, far too often, the purchased technologies to not reach their full potential in terms of a sustainable implementation. There can be many reasons for this. However, one thing which has become clear during the Demantec project is that the introduction of a new technology in a complex setting such as that of a nursing home is quite complicated, and it can be quite tricky to achieve the desired sustainable implementation.

OPTIMAL IMPLEMENTATION JOURNEY

As part of the Demantec project two assisted living technologies were tested in three nursing homes across the German-Danish border. The companies' introduction, installation and following test period of the technologies were observed and analysed closely with the purpose of extracting learnings and gathering knowledge on how to design the optimal implementation process, and on how to implement relevant assisted living technologies for people with dementia in nursing homes.

BEST PRACTICE ADVICE IN A GO-TO-GUIDE

The "Go-to-Guide" in this report is based on the experiences gathered during the Demantec project.

The guide focuses on the "implementation journey"; a journey which both companies and nursing homes need to join, in order to organise a successful and sustainable implementation plan for assisted living technologies.



[Quote from project partner]







GRØNNINGEN, AABENRAA KOMMUNE DENMARK

A nursing home with rooms for 20 residents. It is located in Tinglev, near the German border.

The nursing home is divided into 3 units. There are 2 units with 6 residents and one unit with 8 residents.



GOTTHARD-UND-ANNA-HANSEN STIFT, DIAKO GERMANY

A nursing home centrally located on the western side of Flensburg, right between Diako Hospital and St. Francis Hospital.

The nursing home has 83 single rooms with corridor and wheel-chair access. For couples, two rooms can be combined to one apartment.



PFLEGEZENTRUM TECHAU GERMANY

A nursing home located in Techau near Lübeck. The nursing home has room for 95 residents, some live in single rooms and some live together on friendly terms

Technologies and Test Environments

TWO ASSISTED LIVING TECHNOLOGIES

Life-Manager is an IT platform developed by the Danish company Life-Partners, which focuses on creating a network between care staff, residents and their families and help to optimise the communication and planning tasks across these three target groups. In the Demantec project, Life-Manager was applied to the nursing home context with the particular target groups consisting of care staff and relatives/ families of residents with dementia.

Within the Demantec project, the platform mainly focused on the communication between care staff and the families, personal interests and activities at the nursing home as well as the residents' life stories. The use of the platform should enable the target groups to get to know the residents' past and present needs and interests in life, as well as improve the communication between members of staff and across the three target groups.

IntelligentCARE is owned by the Danish company IntelligentCARE which has developed a wireless intelligent call- and lock system for institutions, homecare and hospitals. In their development the company focuses on creating a user-friendly and reliable system of high quality. The system consists of different elements e.g., bed sensors, motion sensors, door locks and emergency calls (in forms of a necklace and bracelet).

Within the Demantec project, the use of the system is based on the idea that the care staff should receive an alarm, via emergency call and intelligent sensors, if a resident is at risk of falling, or wandering or is in other dangerous situations within the nursing home

context. As an additional feature, Intelligent-CARE is wireless and flexible in that different products can be combined and/ or moved, with regard to prevailing needs e.g., when new residents move in.



THREE TEST ENVIRONMENTS

The three test environments in Demantec were three very different nursing homes; both in terms of culture, organisation and size. Their common denominator though was that they all accommodate residents with different degrees of dementia. The role of the three nursing homes was to test the two technologies from Life-Partners and IntelligentCARE and work closely with the process and test evaluators to ensure that all learnings and experiences were collected.

HEALTH INNOVATION CENTRE OF SOUTHERN DENMARK

Process- and test evaluators in charge of qualitative and quantitative data collection, learning meetings, co-creation workshops and development of the Go-to-guide for implementation of assisted living technologies for people with dementia living in nursing homes.

PROFESSIONSHØJSKOLEN ABSALON

Process- and test observers, following the test phase and the cooperation between partners to identify learnings.

9 / DEMANTEC | TEST AND EVALUATION

A Journey of Learnings and Experiences

- Testing two assisted living technologies in three nursing homes

In November 2017 one Danish and two German nursing homes opened their doors and invited two newly developed assisted living technologies into their daily life and routines; a test period of eight months had begun.

The main purpose of testing the technologies was to gain experience with testing, assessment and implementation of assisted living technologies for people suffering from dementia in German and Danish nursing home contexts. The three nursing homes had very different starting points in terms of experience with assisted living technologies and technology in general. However, the test set-up was identical for all three nursing homes.

It began with an "implementation week", consisting of an introduction and installation of the product as well as workshops with the staff and first training sessions in the use of the product, followed by an official test period.

THE BEGINNING OF TWO NEW LIVING LABS

The opportunities for development and change for both companies and nursing homes during the test period were plenty. As part of Demantec two living labs were initiated in the two German nursing homes.

Demantec gave two nursing homes the opportunity to test their living lab concept and development of new technology for people with dementia in collaboration with companies, civil society, and knowledge institutions. This was attempted through longer co-operation processes over six months, where Life-Partners' and IntelligentCARE's technologies were tested at

the nursing homes. In this process the Danish nursing home Grønningen served as sparring partner at learning meetings and host for inspiration visit. Grønningen was already part of Aabenraa Municipality's living lab strategy and had experience with open innovation and working with the living lab concept. The German nursing homes gained experiences with open innovation and working as a living lab.

The two Living Labs in Demantec were initiated based on The European Network of Living Labs (ENoLL) definition for living labs (ENoLL, 2017):

"Living Labs are defined as user-centred, open innovation ecosystems based on systematic user co-creation approach, integrating research and innovation processes in real life communities and settings.

Living Labs are both practice-driven organisations that facilitate and foster open, collaborative innovation, as well as real-life environments or arenas where both open innovation and user innovation processes can be studied and subject to experiments and where new solutions are developed.

Living Labs operate as intermediaries among citizens, research organisations, companied, cities and regions for joint value co-creation, rapid prototyping or validation to scale up innovation and businesses. Living Labs have common elements but multiple different implementations." [ENoLL, 2017]

With the definition of living labs and the evaluation of the nursing homes' living lab journeys, it is clear that the establishment of fully-developed living labs is a long-term process, in which not only new alliances must be established but also a cultural change must take place in order for innovation to have the best conditions.

The Living Labs initiated within Demantec were based in two nursing homes with limited experiences in the field of innovation and open innovation. Therefore, the goal for the living labs in the project period was to establish a good foundation for the journey towards a fully-developed living lab with Grønningen serving as sparring partner and inspiration for the two new living labs. The collaboration and experiences in living labs have been valuable to the partners in Demantec.

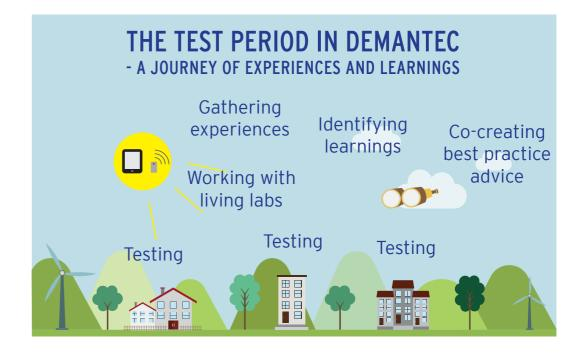
- 1. Companies gained inputs to focus their solutions toward the needs of nursing homes with people with dementia.
- 2. The nursing homes were challenged in their mindset and usual workflows and communication with their immediate environment.
- 3. The knowledge institutions acquired practical knowledge about operational and daily workflows.

These experiences can be used as the basis for the continued expansion and development of two sustainable living labs that can codevelop relevant future technology and care for residents with dementia.

CO-CREATION WORKSHOPS - A MODEL FOR IDENTIFYING AND SHARING IMPORTANT LEARNINGS

During the test period the partners in Demantec frequently met to share insights and co-create analysis and results in a workshop format arranged by the Health Innovation Centre of Southern Denmark.

The purpose of bringing together nursing homes, companies and other partners in Demantec for workshops, throughout the entire test period, was to share knowledge and learnings gained during the test period and identify and debate the most important potentials and challenges that prevailed in the products used in the three contexts. The workshops were valuable in terms of creating a space for dialogue where the partners in Demantec could learn from each other, discuss experiences and observations during the test period and together, develop a best practice approach.



Go-to-Guide



The Go-to-Guide is based on the experiences and learnings the Health Innovation Centre and partners have identified while testing and evaluating two assisted living technologies, namely Life-Manager and IntelligentCARE, in three nursing homes across the Danish-German border during a 8-month period.

The Go-to-Guide is based on the conceptualisation of implementation as a "journey" with 7 destinct phases, which both supplier (the company) and user (the nursing home) should join in order to achieve a successful implementation of assisted living technologies for people with dementia.

Dorte Kusk, Head of Regional Development in the Region of Southern Denmark, said in 2010:

"Only 20 pct. of the challenges involved in implementing a new technology in the health care sector are about the actual product. 80 pct. of the challenges are problems with changing workflows and organisational structures"

The experiences and learnings from the test period in Demantec confirm that the most complex parts of implementing new technology has to do with management and organisation of the change, such as introducing new workflows and organisational structure. The best practice advice in the Go-to-Guide reflects these issues and offers guidance on how to approach them.

13 / DEMANTEC | TEST AND EVALUATION

DEMANTEC | TEST AND EVALUATION

Go-to-Guide

- For test and implementation of assisted living technologies for people with dementia living in nursing homes

THE IMPLEMENTATION JOURNEY

The Go-to-Guide is developed in collaboration between the partners in Demantec. The co-creation workshops held during the test period generated recommendations for best practice on testing and implementing assisted living technologies in nursing homes in Denmark and Germany.

One of the key findings was that the foundation for a good implementation journey is value creation and user involvement. Users should be at the core of the implementation journey and involved as early as possible in order to create the best starting point for the new technology. During the test period in Demantec it became clear that a well-managed and collaborative implementation process is crucial, if the new technology is to provide all its potential positive effects for its users.

The test period also served as inspiration for the development of the different phases an implementation process should optimally consist of.

The Go-to-Guide consists of two parts:

THE 7 PHASES

The first part of the Go-to-Guide introduces "The 7 phases" of the implementation journey. Preparation is a key factor in the implementation process, and the 7 phases reflect this learning from Demantec.

The experiences from Demantec call for a thorough investigation of needs and an early dialogue between nursing home and company, in order to pre-test and adapt the technology to the needs and the workflows in the specific nursing home. Passing on the learnings from Demantec, the emphasis in this Go-to-Guide is on the preparatory phases before the physical implementation of the technology.

"An implementation process is iterative and consists of a series of learnings, evaluations and adjustments along the way - this requires time and prioritisation."

[Quote from project partner]

THE ROAD TO SUCCESS

Followed by the 7 phases is "The road to success". Here you will find best practice advice for companies and nursing homes about how to choose and implement an assisted living technology.

The best practice advice is directly inspired by the experiences and learnings gathered during the test and evaluation phases in the Demantec project.

The best practice advice on "The road to success" follows the 7 phases, and you will find recommendations on how to make the best of each phase and how to approach the challenges each phase represents.

"During the Demantec project it has become evident that establishing a good collaboration and taking the implementation journey together is essential for a good implementation process."

[Quote from project partner]

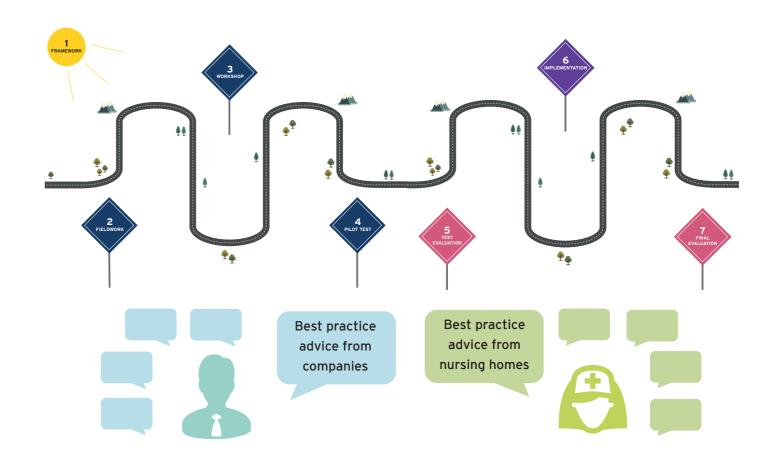
Visit the 7 phases

- For a successful and sustainable implementation journey



Follow the road to success

- Best practice advice for each of the 7 phases



DEMANTEC | TEST AND EVALUATION / 16 15 / DEMANTEC | TEST AND EVALUATION

Visit the 7 Phases


- And implement the right technology successfully













LET THE USERS NEED TAKE THE LEAD

The Go-to-Guide presents 7 phases which are recommended to be visited to ensure a successful well-organised implementation journey.

A nursing home is both a home and a place of work, and as such it is a complex setting where numerous considerations and requirements have to be addressed when implementing a new technology. Because of this complex setting the implementation process has to be a collaborative journey between the company and the users (staff, residents etc.).

Working systematically through the 7 phases facilitates a process where the users' needs come before the technology.

Assigning sufficient time for the preparatory phases before the pilot test is vital. In these phases the foundation for choosing the right technology is laid. When time is invested in exploring the users' everyday lives in the nursing home, the users and their needs are prioritised and control the choice of technology.

The workshop phase and the pilot test encourage close collaboration between company and nursing home, building a relation from early on. Furthermore, these phases support early adaptation to the individual nursing home; something which will be of great value in the later phase 6 where the actual implementation happens.

FRAMEWORK

Start with building a framework, this is the foundation for the implementation journey. Setting the overall goal and expectations in the team.

Here, the elements of value-based leadership can help, where value is made up of:

- a) value for staff
- b) value for the residents
- c) growth and
- d) economy.

Responsible coordinator:

Nursing home management

Other Participants:

Nursing home staff, Advisory board, Innovation experts.

Phase 1 'Framework' is important because it lays out the vision and mission as well as aligns expectations and it describes the values and benefits which the project should gain.

The overall framework serves as a point of reference throughout the entire implementation journey.

FIELDWORK

Conduct fieldwork to uncover needs and challenges in the nursing home context.

Needs might have been already identified but fieldwork can help to clarify and refine these.

Responsible coordinator:

Nursing home staff, fieldwork experts

Other Participants:

Companies, Nursing home management.

Phase 2 'Fieldwork' is important because it helps to gain essential insights and understanding of the field of application (context). Everyday practices should be studied and documented. This is vital to identify the specific needs which a technology might be able to support.

WORKSHOP

Revisit your framework.

Look at the identified needs. Which technology providers/ developers could offer the best approach to the identified need/ problem?

Develop the implementation plan in close cooperation with the company.

Responsible coordinator:

Nursing home, Workshop coordinator

Other Participants:

Project team, Companies, External advisors/innovation experts

Phase 3 'Workshop' is important because it sheds light on the pre-analysed needs as well as other insights into everyday practices at a nursing home, across the different user groups. Companies can subsequently adapt their solution based on this knowledge.

PILOT TEST

Test the different solutions in a real-life context at the nursing home:

- Plan and test iteratively
- Small scale
- · Conduct first training of staff in using the solution
- Observe interactions in the environment, the actual effect.

Make sure to include staff, collect feedback, plan and potentially adjust technology and try out new workflows

Responsible coordinator:

Companies, Nursing home management and staff

Other Participants:

Test experts

Phase 4 'Pilot Test' is important because it lets the company test their solution in a small scale with the users. The real life user involvement secures viable scenarios of use and secures early feedback for adaptation. Simultaneously, a strong foundation for continuous close collaboration is established.

17 / DEMANTEC | TEST AND EVALUATION / 18

TEST EVALUATION

Reflect, if there is a fitting technology to match the need. Remember to refer back to the overall framework.

The company and nursing home make a plan for further collaboration.

Responsible coordinator:

Nursing homes, users/residents, Project team

Other Participants:

Companies, evaluation and implementation experts

Phase 5 'Test Evaluation' is important because it enables the nursing home to reflect back on the overall framework and pilot test(-s), and make an informed decision about which company, if any, is granted the final development and/or implementation of their solution. The nursing home and the chosen company, will then plan, their further collaboration in detail.

IMPLEMENTATION

Set-up and install the solution/application.

Introduce and train the staff/ users.

Follow the Implementation Plan (shared in workshop).

Responsible coordinator:

Companies, Nursing home management

Participants:

Nursing home staff, users/ residents, Test and implementation experts

Phase 6 'Implementation' is important because it holds the actual product application, where the company adjusts, prepares and brings the solution into actual use. Staff and other users, such as residents, are introduced to the technology and trained in its intended use.

As guidance during this phase, the nursing home and company refer back to the previously agreed implementation plan.

FINAL EVALUATION

Follow up and adjust as part of the iterative process. Remember to refer back to the overall framework.

Offer continuous support and training.

Be attentive to each users'/ actors' awareness points.

Discuss the specific applications and corresponding pricelist, both to roll out and scale up.

Previously agreed follow-up services and support is supplied.

Responsible coordinator:

Nursing home, company

Participants:

Evaluation and implementation experts

Phase 7 'Final Evaluation' is important because it enables the nursing home to reflect on the overall framework and the implementation. Together with the company, the nursing home evaluates whether any adaptations and investment of additional ressources are necessary, in order to successfully secure a sustainable implementation journey.

FASTEN YOUR SEAT BELT AND TAKE THE ROAD TO SUCCESS

Followed by the 7 phases the Go-to-Guide presents "The road to success". Here you will find best practice advice for each of the 7 phases from both companies and nursing homes.

Whether you are a company or a nursing home we recomend that you read and consider them all, when planning your implementation journey.

Fasten your seat belt, we're going for a ride in the Demantec car!



DO NOT HESITATE, DEMON-**FRAMEWORK** STRATE! Follow the road to success with implementation

LEGISLATION AND REGULA-

Examine general legislative procedures and standards, and consider whether legislation or regulations can be a hindrance for your product (e.g. data security, consent, responsibilities etc.).

ACKNOWLEDGE THAT YOU NEED KNOWLEDGE

To really understand your users' needs you have to gain knowledge about their daily practices and workflows.

Remember, there may be differences in workflows and tasks during the day, evening and the night shift.

It is essential to acquire knowledge about users at all levels (residents, care staff, management, relatives etc.).

TELL THE STORY WITH ALL ITS GLORY

When communicating about your product, make sure you have a narrative that is meaningful to the users.

Remember to demonstrate your product and explain in detail how the technology works.

BE ATTENTIVE WHEN YOU ARE INVENTIVE

Examine already existing technologies or systems at the nursing home, consider possible interaction with these. Be attentive to the daily practice and essential workflows of the care staff - the technology must not complicate or stand in the way of these.

MAKE SURE IT FITS, BEFORE IT HITS

Make sure that your technology can perform in the physical setting at the nursing home.

WORKSHOP

MAKE IT OR BREAK IT

Make sure to find the right

needs and the technology.

match between the identified

IT SHOULD MAKE SENSE OR

The technology has to create

(e.g. heighten productivity, im-

prove the experience or create

value in the users' daily practice

IT WILL BE TENSE

something new).

IF YOU AREN'T READY, THE **TECHNOLOGY WILL BE UN-**STEADY

Together with the company you should clarify what is needed, to get the nursing home ready for the new technology. Is there anything that has to be changed, moved or installed before implementation?



When working across borders make an effort to understand the financial and incentive structures, this will support a better understanding of the new context.

PREPARING IS CARING

LET THE USERS' NEED TAKE THE LEAD

The users' need should always come before the technology. When you have spotted a need, then make sure to involve staff, because they are the experts.





SHOW YOUR WORKFLOW

Be open - Invite the company into your reality and provide introduction to workflows and your daily routines.



NO REQUIREMENT OR EARLY **TECHNOLOGY RETIREMENT**

Set up requirements for the company and the technology (E.g. legislation standards, sup-

IT'S A SHAME, IF IT DOESN'T

FIT THE TECHNICAL FRAME Find out how the technology fits into the technical framework of the nursing home, for example with W-Lan / Wifi.

NO HOKUS POCUS - ALL YOU **NEED IS FOCUS**

Focus and limitations are important success criteria. Focus on a number of limited needs, instead of trying to cover them all with one technology.



START SMALL AND SHARE

WITH ALL When implementing at several nursing homes (e.g. in a municipality) begin in one nursing home and invite the others for a demonstration to see how it is done, and what to expect.

TRY IT OUT, TO REDUCE **DOUBT**

In order to become familiar with the technology in a safe setting, It is a must that users can try out the technology before the actual implementation. Clarify whether there is a need for one-on-one training or if training in groups is more suitable.

MAKE SURE TO TEST AND

Use this phase before the actual

Conduct a usability test to make

IT IS BEST TO DO A PILOT

Organise a pilot test in an isolated area to test the technology before implementing it full scale. It is easier to adjust and correct in a smaller area.

CHOOSE YOUR TEAM AND CREATE SOME STEAM PILOT TEST

DONT WASTE TIME AND YOU

Keep in mind that the staff has

a high workload. Ensure that

the workflow with the techno-

logy is not too time consuming

and avoid too steep a learning

curve in your training.

WILL BE FINE

Make sure to choose the right people for the pilot test. This group should also provide representatives for a team of ambassadors.



KNOW WHO TO CONTACT WHEN PROBLEMS ARE STACKED

Organise a plan for how to get support from the company. Make it visible for staff who to contact when a problem occurs.



DO YOUR BEST

implementation to ensure that the technology works as intended in the new context. Make sure to test thoroughly before the implementation.

USABILITY CREATES STABI-LITY

sure that it is understandable and easy to use.



INCLUDE OR BE RUDE

Offer ongoing supervision and training, and spread the training over several days and time, in order to include as many users as possible.

BRING YOUR SLEEPING BAG

Be physically present at the nursing home the first 48 hours after the implementation.

INVOLVEMENT OR DISA-**POINTMENT**

Ensure continuous involvement of users and allow them to give feedback to both product and



Follow the road to success with implementation



MAKE A PLAN TO SHOW YOU CAN

Develop a very concrete and visible plan for the implementation process, together with the nursing home, in order to align expectations in terms of expectations to the product, the setup and the implementation pro-

Make sure to revise and adjust the plan regularly - involve

MAKE A DECISION ON HOW

TO MAKE THE TRANSITION If a system is to be replaced by a new system, consideration should be given to whether the replacement should be done from day to day or whether there should be a transition period - to provide a safety net.

READINESS IS STEADINESS

Some users may experience difficulty with the technology, as they are not familiar with the underlying platform e.g. the use of a tablet or a smartphone. It is important to be aware of the users' readiness in terms of the use and adaptation to a new technology.

TEST

EVALUATION

DON'T ROAM, THIS IS SOME-

Keep in mind that a nursing

home is the residents' home

and simultaneously it is a place

of work for the care staff. Both

residents and care staff may be

influenced and affected by the

BODYS HOME

technology.

IS IT A RISK? SAVE IT ON A

Make a risk assessment, to-

gether with the nursing home.

Consider whether and how you can allocate the right and sufficient resources - time, money and personnel resources.

PLANNING IS KEY

BE A CATCH AND MAKE A MATCH

Consider how the technology can match the physical environment of the nursing home, e.g. how will a visible product or new sounds affect the residents.

CREATE STEAM AND **CHOOSE YOUR TEAM**

A single passionate person cannot carry the entire project, make sure to choose several change agents. Keep in mind that an implementation process will always run parallel with, and be affected by day-to-day operations.



CUSTOMISE AND UPTOMISE

Let the staff involved in the pilot test become ambassadors and share their experience with

TECHNOLOGY IS STRANGE, SUPPORT THE CHANGE

IMPLEMENTATION

ENGAGEMENT FROM MANA-

Commitment, support and encouragement from management throughout the entire implementation process is important to keep staff motivated.

GEMENT

It is important to support the users through the process of change. The technology itself might be simple. But the organisation and the new workflows required can be complex.

YOU MUST KNOW YOUR NEW WORKFLOW

Make an overview of the new roles and the new workflows, and communicate them.

ARRANGE THE POWER OF CHANGE

MAINTAIN YOUR GAME

Remember to maintain the trai-

nursing home - use your ambas-

sadors as trainers and internal

ning and competences at the

It is easy to fall back into old routines. Keep the staff in the new workflow and encourage them to use the product. Use the ambassadors to remove old practice and power the change.

COMMUNICATE THE "WHY" AND WHAT IS TO GAIN IF WE

support.

Make it evident to all stakeholders (residents, employees, relatives etc) what positive effects there are to gain with the new technology.







DON'T REST - RETEST

A successful small scale test does not necessarily mean a successful implementation in a large scale, nor does it guarantee a permanent solution to a given challenge.

FOLLOW UP OR YOU WILL **MESS IT UP**

Communicate a plan for evaluation and follow-up. It is recommended to do the follow-up after three months, six months and a year. Evaluate the product, process and results in consultation with the users.



FINAL

REVISIT SO YOU DON'T MISS Revisit the needs analysis, does

it fit with the results? Remember to evaluate the roles and responsibility specified in the start-up phase.



MAINTAIN YOUR GAME

Continuous changes and adjustments may be necessary, as new users will be added in the full roll-out.

And remember to continuously offer training to maintain the training and competences at the nursing home.



SHED SOME LIGHT ON YOUR **INSIGHT**

Ensure continuous exchange between staff about insights and experiences in the full roll-out. Arrange weekly or monthly meetings for this exchange - as needed.



Make time and plan resources to customise the products to the individual resident's needs.

SHARING IS CARING

colleagues.





Contact us: Email sdsi@rsyd.dk or call +45 7663 1312 and ask for a direct reference to the Demantec project team